
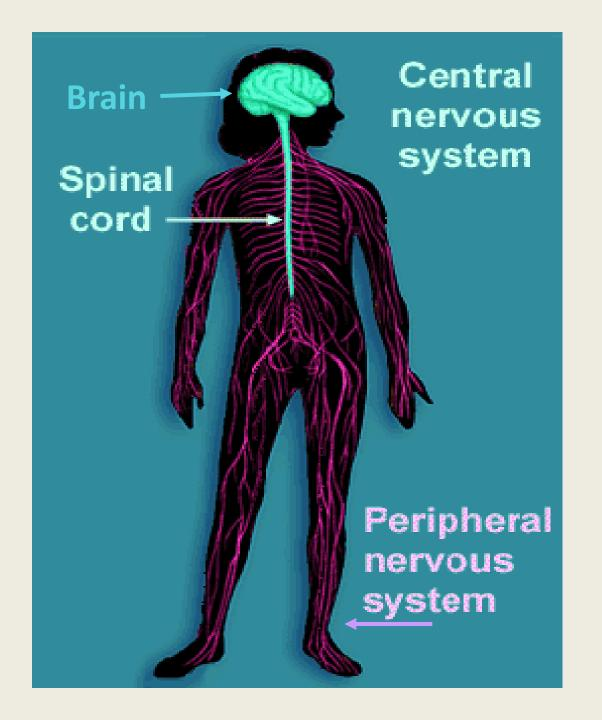
Genetics of CMT

Shawna Feely, MS, CGC Certified Genetic Counselor University of Iowa Healthcare



Agenda

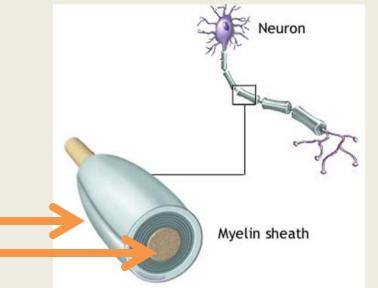
- Background of CMT
- Background of Genetics
- Genetics of CMT
- Genetic testing
- Reproduction Options
- Family history taking a pedigree

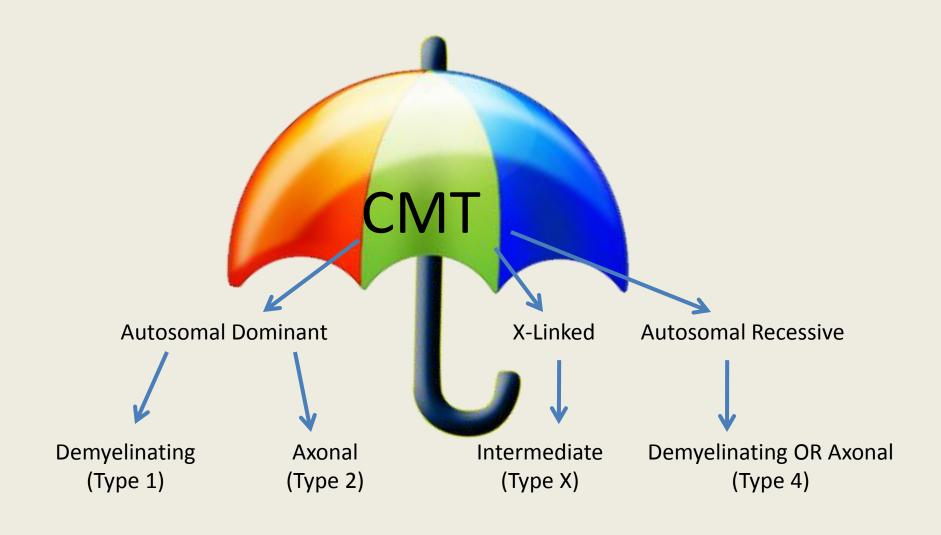


What is CMT?

Neuropathies: Primary diseases of nerve

- Peripheral Nerves
 - Demyelinating Neuropathy
 - Axonal Neuropathy
- Clinical Hallmarks
 - Distal muscle weakness and atrophy
 - Loss of proprioception and sensation
 - Classical steppage gait, pes plannus or pes cavus
 - Fatigue and depression can often accompany disease
- Genetic heterogeneity
 - Over 50 known genetic causes





Subtypes of CMT

CMT subtype	Gene	
HNPP	PMP22 (deletion)	
CMT1A	PMP22 (duplication)	
CMT1B	MPZ	
CMT1C	LITAF/SIMPLE	
CMT1D	EGR2	
CMT1E	PMP22 (point mutation)	
CMT1X	GJB1 (Cx32)	
CMT2A	MFN2	
CMT2B	RAB7	
CMT2D	GARS	
CMT2E	NFL	
CMT2F	HSP27/HSPB1	
CMT2L	HSPB8	
CMT4A	GDAP1	
CMT4B1	MTMR2	
CMT4B2	SBF2	
CMT4C	SH3TC2	
CMT4D	NDRG1	
CMT4E	EGR2	
CMT4F	PRX	
CMT4J	FIG4	
dHMN V	GARS and BSCL2	
HSN	SPTLC1	

Subtypes of CMT

CMT subtype	Gene	
HNPP	PMP22 (deletion)	
CMT1A	PMP22 (duplication)	
\$17	mplete CMT Panel: ,910	
CMT4D	NDRG1	
CMT4E	EGR2	
CMT4F	PRX	
CMT4J dHMN V	FIG4 GARS and BSCL2	
HSN	SPTLC1	

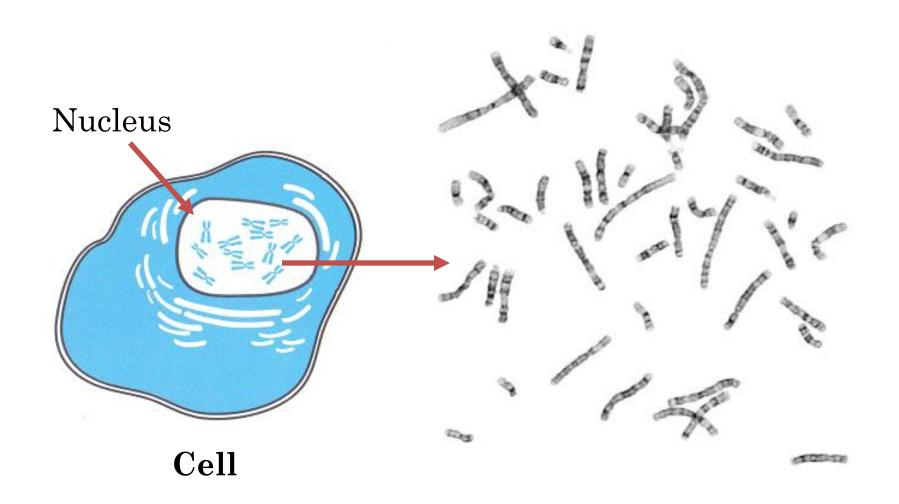
Points to Consider

Family history

Clinical exam

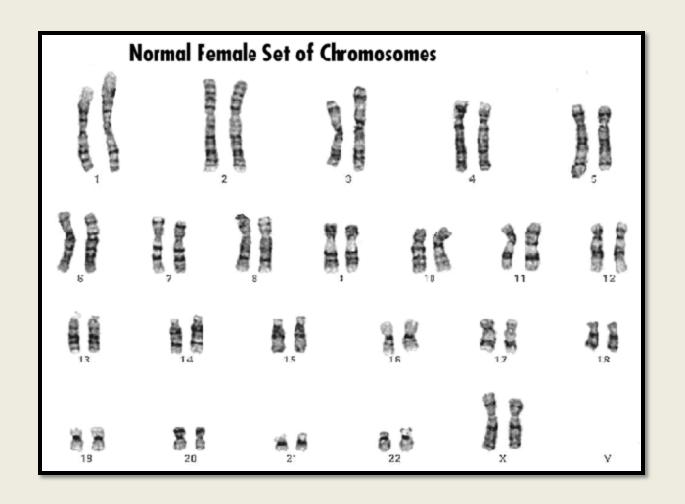
Nerve conduction studies

Chromosomes Are Found In Each Cell

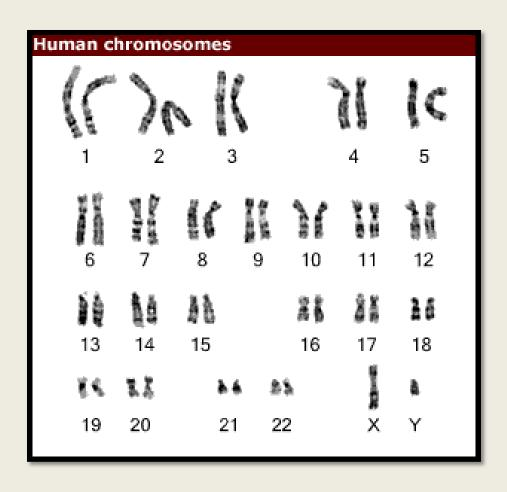


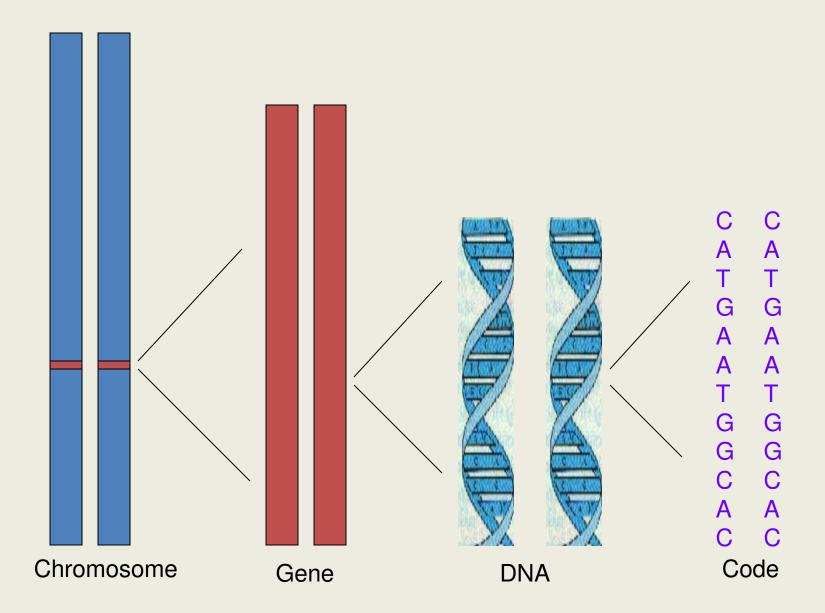
Chromosomes

Chromosomes - Female



Chromosomes - Male





Family History: Modes of Inheritance

- Three main methods of inheritance:
 - Autosomal Dominant
 - Autosomal Recessive
 - X-linked

 The method of inheritance does not change within a family



Autosomal Dominant Inheritance

Genetics in CMT

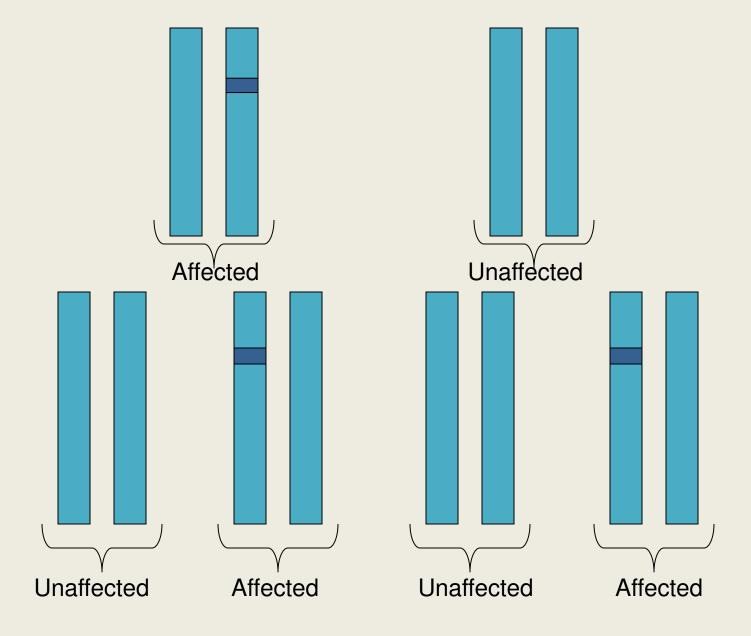
Type 1

- Myelin is affected
- Slowing of signal during nerve conduction studies
- Autosomal dominant inheritance
- May see multiple generations affected or may be first affected person in family
- Examples: CMT1A, CMT1B, CMT1C, CMT1E

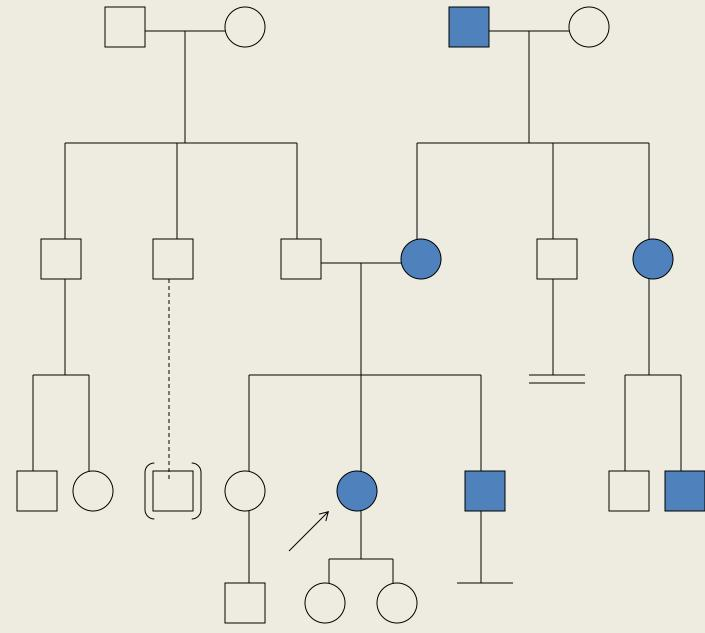
Genetics in CMT

- Type 2
 - Axon is affected
 - Reduced amplitude (strength of signal) during nerve conduction studies
 - Autosomal dominant inheritance
 - May see multiple generations affected or may be first affected person in family
 - Examples: CMT2A, CMT2E, CMT2K

Dominant Inheritance



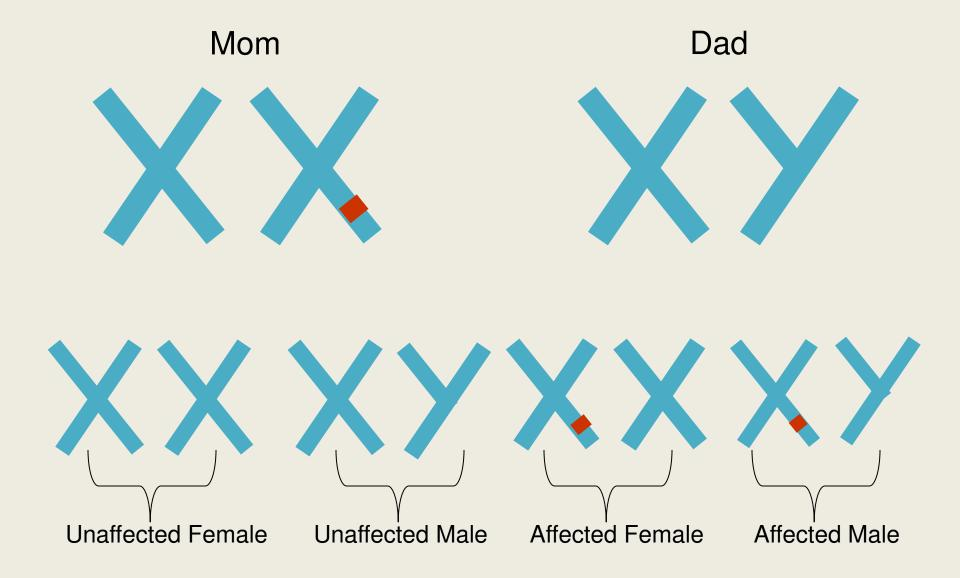
X-Linked Inheritance



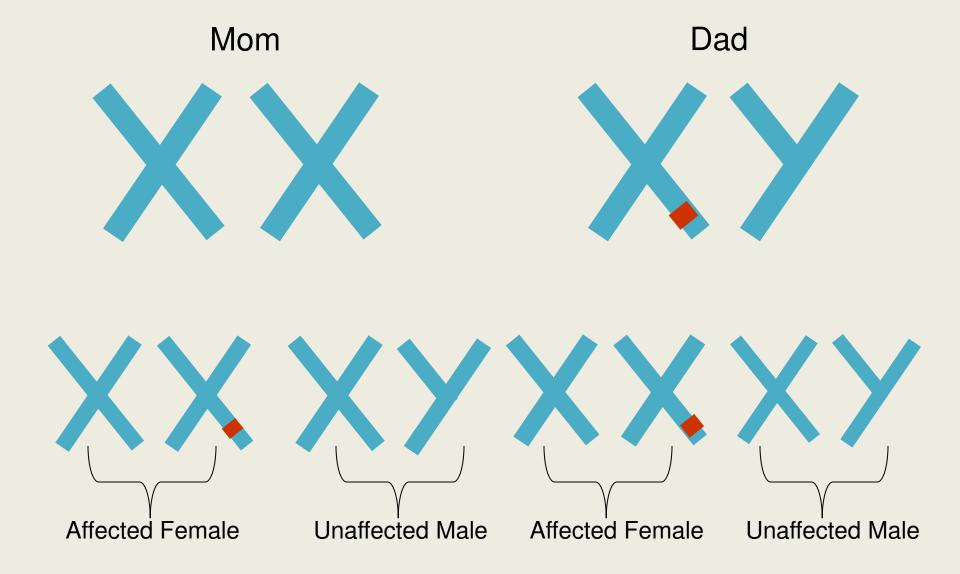
Genetics of CMT

- Type X
 - The mutation is carried on the X chromosome
 - Females are typically less affected than males
 - Females can pass on to sons and daughters
 - Males will only pass on to their daughters
 - Absence of male-to-male transmission
 - Examples: CMT1X, CMTX3, CMTX5

X-Linked



X-Linked



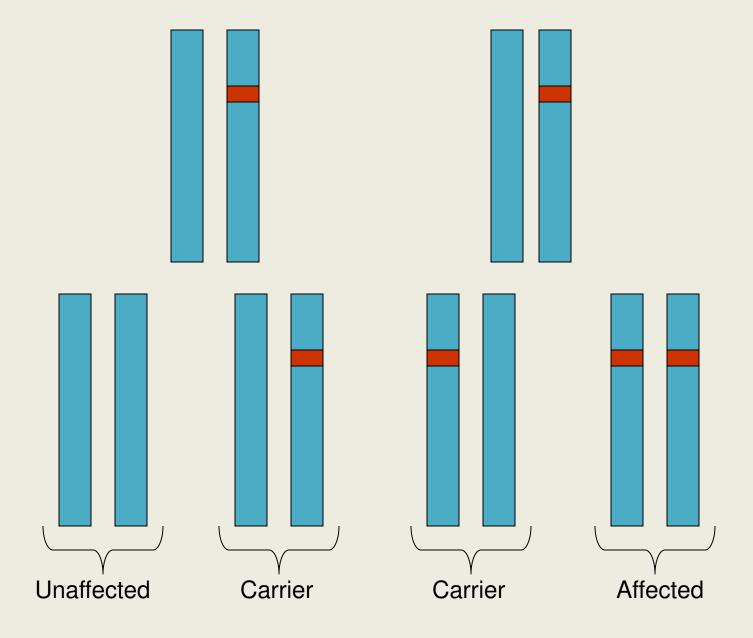
Autosomal Recessive Inheritance

Genetics of CMT

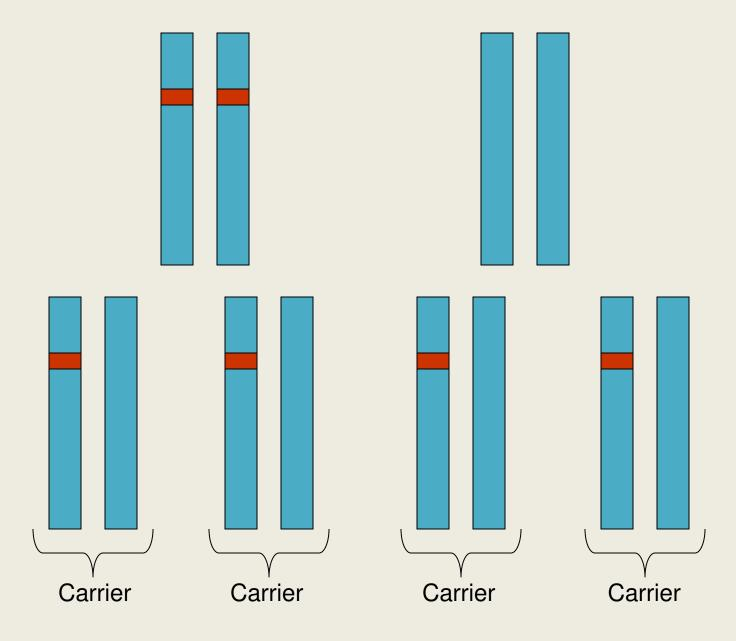
Type 4

- Autosomal recessive
- May be axonal or demyelinating
- Possibly consanguineous parents
- May be only person affected in the family
- Low risk of passing on CMT unless partner is a family member
- Examples: CMT4C, CMT4A, CMT4J

Recessive Inheritance



Recessive Inheritance



Genetic Testing


What is it?

Should genetic testing be performed?

Genetic Testing

Pros

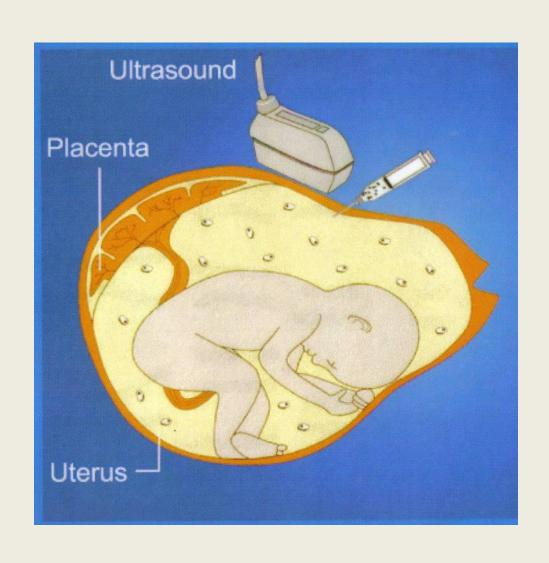
- To determine if other family members are at risk
- Family planning
- Possible access to treatment trials to further research
- Having a definitive diagnosis



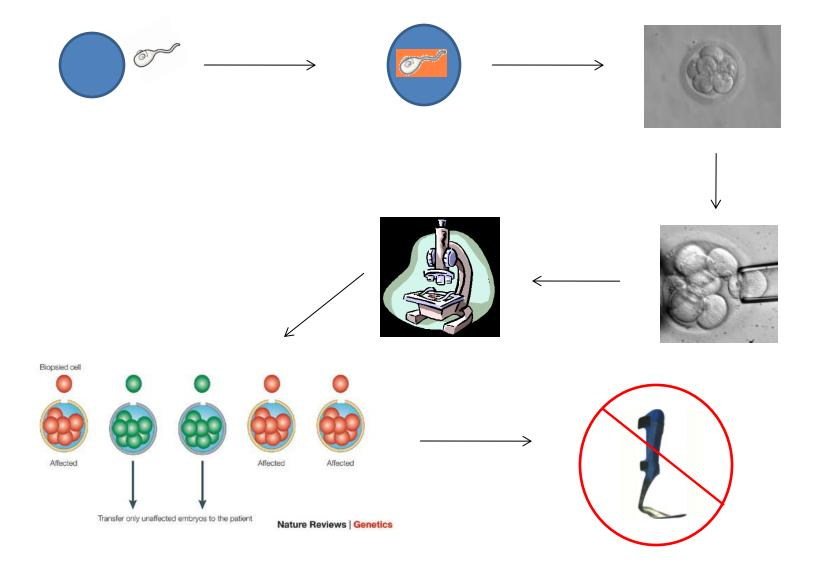
Family Planning Options

- During Pregnancy:
 - Chorionic Villus Sampling (CVS)
 - Amniocentesis
 - Maternal fetal cell analysis
- Before Pregnancy:
 - Preimplantation Genetic Diagnosis (PGD)

Prenatal Diagnosis



Preimplantation Genetic Diagnosis



Genetic Testing



Cons

- May have inconclusive results what then?
- Emotional impact of positive or negative results
- May not have a genetic test available
- Genetic Discrimination

Genetic Testing

Other issues:

– Should we test a child?

Cost

Impact on the family system

Research based testing

Genetic Testing Results

- Positive result
 - Affected
 - Carrier (for a recessive condition)

Negative result

Variant of uncertain significance

Inconclusive result

	diagnostics	Four Biotech Park - 377 Planta		Visit our website for more information on our neurodiagnostic testing services.	Page 1 of 4
athena	diagnostics	Worcester, Massachusetts 0160 (800) 394-4493 - (508)			Diagnosis Service Repor
Patient	F		Requesting Physician	1	Accession Numb :
			Michael Shy	, MD	
Date of Birth	Sex	Social Security Number	Report to	Management of the second of th	Family Number/Kindred Number
			Michael Shy	, MD	
Specimen Type			Address		Patient N .nber
Whole Blood			421 E. Canf	ïeld, RM 3217	
Test Category					Specimen Collection Late
Not Available			Detroit, MI	48201	NO Date
Test Requested					Accession Date
Connexin32 D	NA Sequenc	eing Test			
	-		Additional Reports to);	Report Date
					The second secon

Interpretation

This individual possesses a DNA sequence alteration in the coding region of the Cx32 gene that is a known disease-associated mutation. Therefore this individual is likely to be affected with, or predisposed to developing, X-linked CMT (CMTX1). 1-4

This testing service is performed pursuant to a PCR license agreement with Roche Molecular Systems, Inc. The Cx32 DNA sequencing test is protected by U.S. Patent No 5,691,144.

Technical Results

Connexin32 allele 1: Transition A > G

Nucleotide position: 307 Codon position: 103

Lysine > Glutamic Acid Amino acid change:

Connexin32 allele 2: No sequence alteration detected

Methods

Direct testing for Cx32 gene sequence alterations was performed by PCR amplification and automated sequencing of both genomic DNA strands which code for the entire mature protein. The technical analysis, as performed here, is greater than 99% accurate.

Abbreviation: CMT1 - Charcot-Marie-Tooth disease Type 1; CMT1A -Charcot-Marie-Tooth disease Type 1A; HNPP - Hereditary Neuropathy with liability to Pressure Palsies; CMTX1 - X-linked Charcot-Marie-Tooth disease Type 1; CMT1B - Charcot-Marie-Tooth disease Type 1B; DSS - Dejerine-Sottas Syndrome; CHN - Congenital Hypomyelination; Cx32 - Connexin 32; PMP-22 - Peripheral Myelin

Protein; MPZ - Myelin Protein Zero; EGR2 - Early Growth Response 2.

Comments

www.Autenablagnosucs.com

Sequencing of this individual's Cx32 gene demonstrated a DNA sequence alteration which contains one of the previously-reported disease-associated mutations. This individual's other Cx32 allele is either normal or possesses a benign polymorphism (known or predicted). Current literature indicates that DNA sequence alterations in the Cx32 gene are usually associated with CMTX1.1-4

Males with two sequence alterations are shown as having two Cx32 alleles solely to provide details of both alterations. The number of X-linked alleles is not determined in this analysis but is assumed to be two for females and one for males.

CMTX1 is inherited as an X-linked dominant disorder in which both males and females manifest symptoms of the disease. 1,2 Affected females have a 50% risk of transmitting the mutation to their male and female offspring, while affected males would normally transmit the mutation to all female offspring but no male offspring. 1,2

Athena recommends genetic counseling for this individual and his/her family members as they are at risk for possessing or inheriting this (800) 394-4493 - (508) 756-2886

Social Security Number

Street

Visid our website for more information on our neurodiagnostic testing services.

Page 1 of 5

Diagnosis Service Rep

Accession Mumber

Family Rumber/Gotted Number

Specimen Collection Date

Accession Date

Report Date

Interpretation

Diagnostic (Symptomatic)

Complete CMT Evaluation

finds of Sirth

Specimen Type

est Calegory

Whole Blood

110/200 P

ATHENA DIAGNOSTICS

5601

5

5:38

/30/02

2

10/30/2002

: pe

M.I.N.D

by:

#316;

I.N.D.

rage

#544

05/04/2004 15:05;

553 0100

This individual possesses a novel DNA sequence alteration in the PRX gene(one allele only) as specified in the table in the Technical Results section of this report. Although this DNA sequence alteration has not been previously described in the published literature, this individual is likely to be a carrier of or affected with a CMT4F or DSS type peripheral neuropathy. ^{16,17} All other tests performed as a part of this profile exhibited either 1) no sequence alterations, 2) benign polymorphisms or 3) inconclusive test results. Please refer to the Comments section of this report for further details.

Technical Results

Test	Result	Alert
PMP-22 dup/del	No duplication/deletion	
Cx32 Sequencing	No Sequence Alteration	
MPZ Sequencing	No Sequence Alteration	
PMP-22 Sequencing	No Sequence Alteration	
EGR2 Sequencing	No Sequence Alteration	
NF-L Sequencing	No Sequence Alteration	
PRX Sequencing	*Sequence Alteration	Carrier

PRX allele 1: Sequence afteration detected: transition C → T

Nucleotide position: 3502 Codon position: 1168

*Sequence aheration details given below:

Amino acid change: glutamine --> Amber (stop codon)
DNA variant type: Predicted disease-associated mutation

Craigo Albene Cagonatics, lac. Alix 612 \$4202

PRX affele 2: No sequence alteration detected
Additional Polymorphisms detected:
Thr 102Thr, Ala882Val, Pro885Pro
Ile921Met, Pro1083Arg

Comments

table in the Technical Results section of this report. The PRX sequencing assay within this profile demonstrated a hovel. DNA sequence alteration (one allele only) that is predicted to result in significant alteration of the PRX protein structure and disrupt its normal function 16.17. The PRX gene on this individual's other allele is either normal or possesses a benign polymorphism. This novel DNA sequence alteration has not been previously described in the published literature and it is unknown whether the mutation is dominant or recessive. If the unitation is dominant, this individual is likely to be affected with or predisposed to developing peripheral neuropathy types CMT4F or DSS. Conversely, if the mutation is recessive, this individual is likely to be a carrier of peripheral neuropathy types CMT4F or DSS.

This profile analyzes patient's DNA for PMP22 gene dosage

(duplication/deletion) and sequence alterations in genes indicated in the

Mutations of this type in PRX usually autosomal recessive. [6]. Althena recommends genetic counseling for this individual and his/her family members as they are at risk for possessing or inheriting this dominant or recessive mutation. Please contact Athena Client Services al. 300.394, 4493 for information on genetic counselors in your area and family.

William K. Seitzer, PhD, FACMG, Laboratory Director



Diagnostic (Symptomatic)

Connexin32 DNA Sequencing Test

Patient

Date of Birth

Specimen Type Whole Blood Test Category

Test Requested

www.AthenaDiagnostics.com

Visit our website for more information on our neurodiagnostic testing services.

Page 1 of 4

Diagnosis	Service	Re

Requesting Physician Michael Shy, MD	Accession Number
Report to Michael Shy, MD/Dmc/Wayne State Univ.	Family Number/Kindred Number
Address 421 E. Canfield	Patient Number
Elliman Bldg RM 3217	Specimen Collection Date NO Date
Detroit, MI 48201	Accession Date
Additional Reports to:	Papart Data

Interpretation

This individual does not possess a DNA sequence alteration in the coding region of the Cx32 gene. Therefore, this individual is unlikely to be affected with, or predisposed to developing, X-linked CMT due to Cx32 gene sequence alterations. 1-3 This result does not rule out peripheral neuropathy due to mutations in other genes or due to noncoding mutations in Cx32.1,2 Please see the comments section for further details.

Four Biotech Park • 377 Plantation Street

Worcester, Massachusetts 01605 (800) 394-4493 • (508) 756-2886

Social Security Number

Technical Results

Connexin32 allele 1: No sequence alteration detected Connexin32 allele 2: No sequence alteration detected

Methods

Direct testing for Cx32 gene sequence alterations was performed by PCR amplification and automated sequencing of both genomic DNA strands which code for the entire mature protein. The technical analysis, as performed here, is greater than 99% accurate.

Abbreviation: CMT1 - Charcot-Marie-Tooth disease Type 1; CMT1A -Charcot-Marie-Tooth disease Type 1A; HNPP - Hereditary Neuropathy with liability to Pressure Palsies; CMTX1 - X-linked Charcot-Marie-Tooth disease Type 1; CMT1B - Charcot-Marie-Tooth disease Type 1B; DSS - Dejerine-Sottas Syndrome; CHN - Congenital Hypomyelination; Cx32 - Connexin 32; PMP-22 - Peripheral Myelin Protein; MPZ - Myelin Protein Zero; EGR2 - Early Growth Response 2. This testing service is performed pursuant to a PCR license agreement with Roche Molecular Systems, Inc. The Cx32 DNA sequencing test is protected by U.S. Patent No 5,691,144.

Comments

This individual does not possess a DNA sequence alteration in the coding region of the Cx32 gene. Therefore, this individual is unlikely to be affected with, or predisposed to developing, a peripheral neuropathy due to Cx32 gene sequence alterations. 1-4

Several genes (PMP22, Cx32, MPZ, and EGR2) have been implicated in causing peripheral neuropathy. In addition to sequence alterations within these genes, duplication or deletion of a chromosomal region containing the PMP22 gene causes disease due to an altered PMP22 gene dosage. Collectively, mutations in these genes account for up to 85% of CMT1, 1,2

Over 200 different mutations have been described in the Cx32 gene, accounting for approximately 90% of X-linked CMT (CMTX1). 1,2 In general, males affected by CMT1 due to a Cx32 mutation are more severely affected than females, but the severity of phenotype can vary markedly. 1,2 Cx32 mutations have also been identified in a small number of females with a CMT2 diagnosis. 1,2 Two noncoding mutations have been reported in Cx321,2 and would not be detected in the Cx32 DNA sequencing test performed here. CMTX1 is considered to be the second

Four Biotech Park * 377 Plantation Street Athena Diagnostics, Inc. Worcester, Massachusetts 01605 formerly Genica (800) 394-4493 * (508) 756-2886 Pharmaceuticals Corporation Requesting Physician Patient Date of Birth Sex Social Security Number

Page 1 of 9

Diagnosis Service Report

	Accession Number
penic 40 many	Family Number/Kindred Number
gotouwenist	Patient Number
	Specimen Collection Date
	Accession Date
	Panert Date

Interpretation

Diagnostic (Symptomatic)

Partial CMT - Axonal Only

SpecimenType Whole Blood Test Category

Test Required

tested in this panel, whose significance is unknown (amino acid change of unknown significance). The significance of this new sequence variant may be clarified by careful reconciliation of this molecular data with this patient's clinical symptoms and family member testing if appropriate. Please refer to the Technical Results and Comments sections of this report for further information.

This individual possesses a DNA sequence variant in one or more genes

Technical Results

Test	Result	Alert
Cx32 Sequencing	No Sequence Alteration	
MPZ Sequencing	No Sequence Alteration	
NFL Sequencing	No Sequence Alteration	
GDAP1 Sequencing	No Sequence Alteration	
MFN2 Sequencing	*Sequence Alteration	Unknown Variant

^{*}Sequence alteration details given below:

MFN2 Variant 1: Transition G > ANucleotide position: 892

Codon position: 298 Amino acid change: Glycine > Arginine Variant of unknown significance, heterozygous DNA variant type:

Unknown

No other abnormal DNA sequence variants were identified in the remainder of the coding sequence or intron/exon junctions of this gene.

Comments

Inheritance:

Most Significant result: Analysis of this individual's DNA identified a DNA sequence variant in one or more genes tested in this panel, whose significance is unknown (amino acid change of unknown significance). Since this type of sequence variant is similar to those observed in both disease-associated mutations and benign polymorphisms, the nature of this variation precludes clear interpretation. While methodologically accurate, the results of this analysis cannot be definitively interpreted due to the absence of published studies correlating these variant(s) with clinical presentation and/or pathology. Therefore, it is not possible to

conclude with any reasonable degree of clinical certainty at this time

whether or not this variant is associated with the phenotype in

question. Possible outcomes: Although the clinical significance of this test result is not certain, several outcomes are possible:

Normal -- the variant is a benign polymorphism that has not been previously detected or reported and it is very unlikely that this mutation

rent this

Articles



Clinical and electrophysiologic features of CMT2A with mutations in the mitofusin 2 gene

Victoria H. Lawson, MD; Brad V. Graham, BS; and Kevin M. Flanigan, MD

NEUROLOGY 2005;65:197-204

in exon 9 of the control population. One (c.956C>T) represented a synonymous amino acid change and was present in 1% of controls. The other (c.891G>A) was found in 3% of controls and resulted in a non-synonymous, G to R substitution at amino acid position 298.

The remainder of the family

formerly Genice

Pharmaceuticals Corporation

Four Biotech Park * 377 Plantation Street Worcester, Massachusetts 01605 (800) 394-4493 * (508) 756-2886 Page 1 of 9

Diagnosis Service Report

The production of the second s		(c) 1995 Athona Diagnostics, Inc. ADX-012 11/95		
Patient			Requesting Physician	Accession Number
Date of Birth	Sex	Social Security ?		Family Number/Kindred Number
SpecimenType Whole Blood				Patient Number
Test Calegory Diagnostic (Symptomatic)		**************************************		Specimen Collection Date
Test Required Complete CMT Evaluation				Accession Date
				Report Date
T	•			

Interpretation

This individual's testing yielded inconclusive results for one or more analytic segments of one or more genes tested in this panel. Therefore, this testing is incomplete and the clinical utility of this analysis is limited. Athena recommends sending a follow-up specimen at no additional cost to resolve these inconclusive test results. Please refer to the Technical Results and Comments section of this report for further information.

Technical Results

lest	Result	Alert
PMP22 dup/del	No duplication/deletion	
Cx32 Sequencing	Inconclusive	Inconclusive
MPZ Sequencing	No Sequence Alteration	
PMP22 Sequencing	No Sequence Alteration	
EGR2 Sequencing	No Sequence Alteration	
NFL Sequencing	No Sequence Alteration	
PRX Sequencing	No Sequence Alteration	
GDAP1 Sequencing	No Sequence Alteration	
LITAF Sequencing	No Sequence Alteration	
MFN2 Sequencing	No Sequence Alteration	

HMSE Results 15;8;15;15;15;15;15;15;15;

Comments

How To Some Kumu-Up

Most Significant result: Analysis of this individual's DNA yielded inconclusive test results for one or more analytic segments of one or more genes tested in this panel. Completed analyses of all other analytic segments and genes tested in this panel did not detect any known, predicted or clinically informative variants. Inconclusive test results are results for one or more segments of a specific gene that cannot be interpreted as either normal or abnormal due to analytical uncertainty. Please note that this testing is incomplete and therefore the clinical utility of this analysis is limited. Any conclusions based upon this limited information may differ significantly from a completed test analysis.

Possible reasons for inconclusive results: these generally include (1) test results which fall outside of the established quality control criteria, (2) an insufficient quantity of DNA to yield required amounts of PCR amplified products, or (3) factors within the DNA specimen that interfere with PCR and/or sequencing for all sequencing assays in this panel. An insufficient number of white blood cell count to yield required amount of agarose plugs and/or factors within the DNA specimen that interfere with restriction digestions and southern hybridizations for the PMP22 dup/del analysis component of this profile can lead to inconclusive results. Typically, inconclusive results are resolved by analysis of a repeat specimen.

Course of action for possible resolution: A repeat specimen is recommended to resolve the inconclusive test results. There will be no charge for the repeat analysis. Please indicate "REPEAT SPECIMEN" along with the above Athena Accession Number on the requisition.

athena diagnostics

Four Biotech Park - 377 Plantation Street Worcester, Massachusetts 01605 (800) 394-4493 - (508) 756-2886 www.AthenaDiagnostics.com

Visit our website for more information on our neurodiagnostic testing services.

Page 1 of 4

Diagnosis Servi

		(000) 054 4400 (000) 1	50-2000	Diagnosis ocivi
Patient			Requesting Physician	Accession Number
Date of Birth	Sex	Social Security Number		Family Number/Kindred Number
Specimen Type Whole Bloc	od			Patient Number
Test Category Diagnostic	(Symptomati	ic)		Specimen Collection Date
		encing Test		Accession Date
				Regart Date

Interpretation

This individual's testing yielded inconclusive results. Please refer to the Comments section of this report for further information.

Technical Results

Connexin32 allele 1: Inconclusive Connexin32 allele 2: Inconclusive

Methods

Direct testing for Cx32 gene sequence alterations was performed by PCR amplification and automated sequencing of both genomic DNA strands which code for the entire mature protein. The technical analysis, as performed here, is greater than 99% accurate.

Abbreviation: CMT1 - Charcot-Marie-Tooth disease Type 1; CMT1A - Charcot-Marie-Tooth disease Type 1A; HNPP - Hereditary Neuropathy with liability to Pressure Palsies; CMTX1 - X-linked Charcot-Marie-Tooth disease Type 1; CMT1B - Charcot-Marie-Tooth disease Type 1B; DSS - Dejerine-Sottas Syndrome; CHN - Congenital Hypomyelination; Cx32 - Connexin 32; PMP-22 - Peripheral Myelin Protein; MPZ - Myelin Protein Zero; EGR2 - Early Growth Response 2.

This testing service is performed pursuant to a PCR license agreement with Roche Molecular Systems, Inc. The Cx32 DNA sequencing test is protected by U.S. Patent No 5,691,144.

Alon He Source At No BODITIONIN COST

Comments

Inconclusive test results cannot be interpreted as either negative due to a technical problem. The results do not indicate expresence or absence of abnormalities in the coding region of the gene.

The reasons for failure to reach a conclusive test result generally (1) test results which fall outside of the established quality criteria, (2) an insufficient quantity of DNA to yield required amo PCR amplified products, or (3) factors within the DNA speciminterfere with PCR and/or sequencing. Typically, inconclusive are resolved by analysis of a repeat specimen.

Athena recommends a follow-up specimen to be tested to reso inconclusive test results. There will be no charge for the repeat a Please indicate "REPEAT SPECIMEN" along with the above Accession Number on the requisition. Please contact Athena Services at 800-394-4493 if you have any questions.

References

- Lupski, J.R. and C. A. Garcia (2000) Charcot-Marie-Tooth peripheral neuropathies and related disorders. Chapter 227, In Metabolic and Molecular Bases of Inherited Dieseae, C Scriver, ed., Eighth Edition.
- 2. Nelis, E., et al. (1999) Human Mutation 13: 11-28
- 3. Bergoffen, J. et al. (1993) Science 262: 2039-2041
- 4. The Mutation Database of Inherited Peripheral Neuropathies

athena diagnostics

Diagnostic (Symptomatic)

Test Requested CX32 (GJB1) Evaluation

Sex

Four Biotech Park • 377 Plantation Street Worcester, Massachusetts 01605 (800) 394-4493 • (508) 756-2886

Social Security Number

Requesting Physician
Michael Shy, MD

421 E. Canfield

Detroit, MI 48201

Additional Reports to:

Elliman Bldg RM 3217

Michael Shy, MD/Dmc/Wayne State Univ.

Report to

Address

www.AthenaDiagnostics.com

Visit our website for more information on our neurodiagnostic testing services.

Page 1 of 8

Diagnosis Service
Accession Number
Family Number/Kindred Number
Patient Number
 Specimen Collection Date NO Date
The state of the s

Report Date

Interpretation POSITIVE

Date of Birth

Specimen Type

Test Category

Whole Blood

Analysis of this individual's *GJB1* gene identified one reported or predicted disease-associated mutation. This result is consistent with a diagnosis of, or a predisposition to developing X-linked Charcot-Marie-Tooth (CMTX1) disease associated with *GJB1* mutations. Please refer to the Technical Results and Comments sections of this report for further information.

Technical Results

GJB1 Del Result: Deletion of all copies of exon detected

Exons deleted:

2

GJB1 Sequencing Variants:

3 of 3 analytic segments could not be analyzed. (Inconclusive)

All other analytic segments analyzed were normal.

Comments

Most Significant result: This individual possesses one known or predicted disease-associated mutation in the GJB1 gene. The mutation has been reported in the literature to be associated with X-linked Charcot-Marie-Tooth (CMTX1) disease, or is predicted to significantly disrupt the structure and function of the protein. Therefore, this result is consistent with a diagnosis of, or a predisposition to developing X-linked

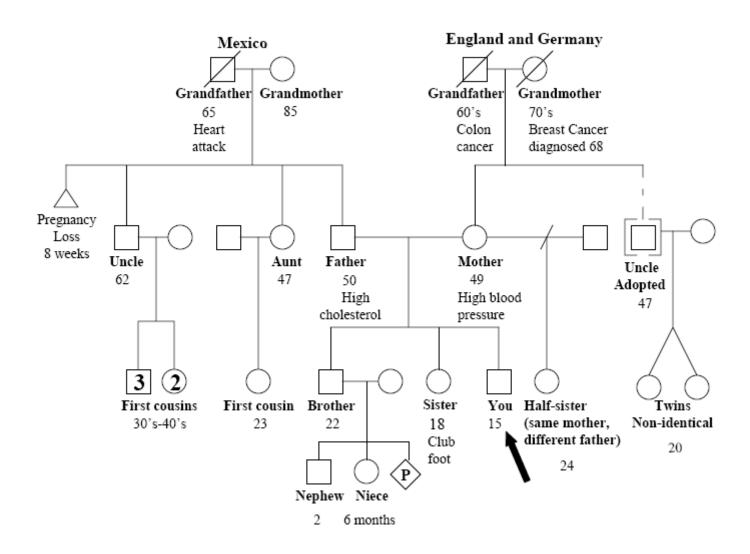
Charcot-Marie-Tooth (CMTX1) disease, associated with *GJB1*; mutations. Please contact Athena Client Services at 1-800-394-44 you wish to consult with a Laboratory Director or a Test Couregarding this result.

Other variants of less significance: This analysis may also have detected other types of sequence variants as listed in the Tec Results section, a common occurrence for an analysis of this sequence, in the context of the results reported here, the preser additional sequence variants is generally of reduced significance. Be polymorphisms, if identified, are considered normal sequence variants are not reported here, but are available upon request. Please countered the Glossary for a detailed explanation of "DNA Variant Typindicated in the Technical Results section of this report.

Follow up recommendations: This individual's family members are risk for possessing or inheriting this mutation. Careful reconciliate this molecular data with this person's clinical and family history is recommended. Athena recommends genetic counseling for this pand his or her family members, and consideration of testing for members. Please contact Athena Client Services at 1-800-394-449 visit www.athenadiagnostics.com for further information on for member testing.

Background: X-linked Charcot-Marie-Tooth (CMTX1) disease is second most common form of CMT, accounting for approximately of CMT patients (1). It has been reported to follow an X-linked don mode of inheritance with variable penetrance (1), or incompared to the common of the common

The Pedigree



The Pedigree

- Step one: Draw the family
- Step two: Draw an arrow to yourself
- Step three: Label ages, deaths, age at death, any chronic medical conditions, including the condition of interest
- Step four: Note maternal and paternal ethnicities
- Step five: Chronicle if there is any:
 - mental retardation, developmental delay, learning disabilities
 - birth defects
 - multiple miscarriages, infant deaths, stillbirths
 - other known genetic conditions

Questions?

Genetic Information Nondiscrimination Act (GINA)

- What does GINA do?
 - Title I: Health Insurers can not:
 - Require individual/family genetic information for eligibility, coverage, underwriting, or premiumsetting decisions
 - Collect genetic information to make enrollment or coverage decision
 - Require individual/family to undergo genetic testing
 - Use genetic information as a preexisting condition *
 - Title II: Employers can not:
 - Use genetic information in hiring, promotion, compensation, or termination decisions
 - Use genetic information to aid in determining accessibility to training programs
 - Limit, segregate or classify an employee on the basis of genetic information
 - Request or require genetic information

- What does GINA not do?
 - GINA <u>does not</u> regulate:
 - Life Insurers
 - Disability Insurers
 - Long-Term Care Insurers
 - GINA does not protect:
 - · Patients manifesting a condition:
- If they are experiencing symptoms
- Being treated for a condition
- Or, if a condition has been diagnosed
- Members of the US military



- Veterans obtaining insurance through VA
- Indian Health Service

Heath Insurance Portability and Accountability Act (HIPAA)

What does HIPAA do?



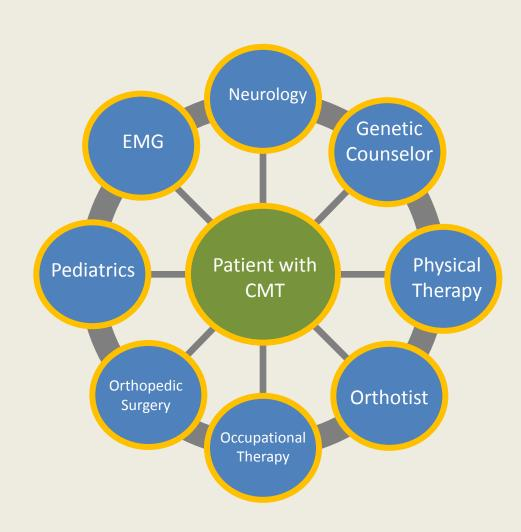
- Helps those with a preexisting condition get health coverage
 - Group Health Insurers can only use preexisting conditions to deny health coverage for up to 6 months
 - If patients did not receive medical advice, diagnosis, care, or treatment within the past 6 months, then the Health Insurer can not use that condition for exclusion
- Helps to prevent a preexisting condition from being excluded from health coverage
 - Group Health Insurers can only exclude a preexisting condition from health coverage plan for up to 12 months
 - A preexisting condition exclusion relates only to benefits for a patient's preexisting condition; patients
 will receive coverage for the plan's other benefits during that time
- Protects applying a preexisting condition exclusion to pregnancy, genetic information, and certain children
- Prevents Health Insurer from charging more than similarly situated individuals based on any health factors

What does HIPAA not do?

- Does not require that employers offer health coverage
- Does not guarantee that ANY condition patients have or have had are covered
- Does not prohibit an employer from imposing a preexisting condition exclusion period if treatment for a condition has occurred during the past 6 months
- No protections for Life, Disability, or Long-Term Care Insurances

What is the CMT Clinic?

- Primary Goal: To
 Provide Excellent care
 for people with CMT
 - Diagnosis
 - Multidisciplinary care
 - Recommendations for clinical management



What is the CMT Clinic?

- Secondary Goal: To learn more about CMT by conducting research
 - Lead site for Inherited Neuropathy Consortium Rare Disease Clinical Research Consortium (INC-RDCRC)
- INC-RDCRC Goals include:
 - Enrollment of patients with CMT into natural history studies
 - Conduct clinical trials of promising new drugs for the treatment of CMT
 - Establish a patient contact registry
 - Discover new laboratory markers of disease
 - Develop improved methods for studying CMT (outcome measures)
 - Work with CMT support organizations (CMTA, MDA)
 - Support other researchers by providing specimens and clinical data
 - Train new young investigators in the field of CMT
 - Construct and maintain an electronic website resource with significant information for clinicians, researchers, and patients

INC-RDCRC

http://rarediseasesnetwork.epi.usf.edu/INC

- Joins together 14 Sites from around the world doing research on CMT
- Collaboration of clinical data and samples to help further research
- Ultimately, improve patient care and treatment options



INC-RDCRC

http://rarediseasesnetwork.epi.usf.edu/INC



Learn about Inherited Neuropathies

Diseases Defined:

Charcot-Marie-Tooth Disease

Patient Glossary

Frequently Asked Questions



Get Involved In INC Research

Join a Study

Find Information About Current Research

Get Involved - Stay informed of INC research studies by Joining the Contact Registry!





Physicians, Clinicians & Researchers

Diseases In Depth:

Disease Descriptions for the Medical Community

Refer patients to the Contact Registry

Participating Clinical Centers

INC Opportunities: Inherited Neuropathy Training Fellowship